
COLE LIGHTING









L180 Series Steplites are available with a choice of faceplate finishes, guard orientation, lenses and cap screws.

Surface SL180 steplites series.



Steplites

L180 SERIES

Description

The L180 Series of Steplites offers a stylish means for low level walkway illumination. The satin or polished metal finishes add a premium quality appearance and the ribbed lens provides a jewel-like sparkle. The rugged construction, engineering excellence, and quality make these fixtures ideal for specification in most public areas.

Features

The lens design spreads light to the sides while the internal optical design keeps the focus directed downward. Optional guards add physical protection as well as a striking visual feature. The integral power supply keeps installation simple.

Applications

The 180 Series Steplites are suitable for concrete pour/block wall and stud wall mounting in indoor or outdoor installations. The L180 Series are suitable for all types of wall construction. All models are ideal in walls, ramps, and stairwells.

Custom

If your project demands a special fixture we would be pleased to discuss the production of modified standard fixtures or custom fixtures to suit your specific conditions. For more information on our custom capabilities, please contact your local Cole representative.

Optional Faceplates and Diffusers



L181HW-PSS — Polished Stainless Steel with Horizontal guard

L181VW-SBR — Satin Brass trim & stainless steel Horizontal guard

L183W-FG — Standard trim with Frosted lens L183W-SBR-BCS-OPL — Satin Brass trim and screws with Opal lens



C.W. Cole & Company, Inc. 2560 Rosemead Boulevard South El Monte, CA 91733-1593

Tel. (626) 443-2473 Fax (626) 443-9253 info@colelighting.com www.colelighting.com

C П П O G G

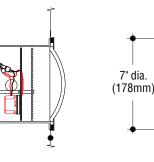
Vertical Guard

5-7/8" dia. (149mm)(102mm)

Convex Lens

Surface with No-Guard

(76mm)



Steplites

L180 SERIES

SPECIFICATIONS

Construction

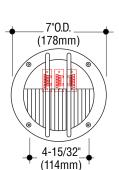
- · Housing is spun 16 gauge stainless steel
- Trim is spun 18 gauge satin finished stainless steel, gasketed and retained by four stainless steel tamperproof screws • Stainless steel faceplates are passivated for superior rust resistance
- Spread lens is vertically ribbed tempered glass set in silicone sealant • cETLus listed for wet locations in any wall construction • All models suitable for concrete pour.

Electrical

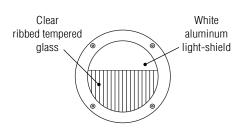
• Fixture is wired with high performance LEDs, available in a variety of colors . Integral driver is universal voltage; optional 0-10v dimming driver available • One 1/2" conduit knockout provided on each side of housing. Suitable for 4 wire thruwiring, 2 in 2 out

Mounting

Housing has flange with holes for mounting.

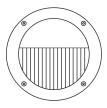


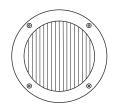
Flat spread lens featured on 181 and 183



7" dia. (178mm) -

Lens guard, non-guard and convex





Catalog Number Lamp	Flat spread lens/ Vertical Guard	Flat spread lens/ Horizontal Guard	Flat spread lens/ Without Guard	Convex spread lens
Surface Housing	SL181VW	SL181HW	SL183W	SL184W

Lumens shown are source.

Photometric data available for Steplites can be downloaded at: https://www.colelighting.com/photometrics

Options

Faceplate finishes:

Polished stainless steel trim. Add suffix -PSS. Satin brass trim (with stainless steel guard on 181 models). Add suffix -SBR

Brass screws: Hex-drive brass socket cap

screws. Add suffix -BCS

Opal glass diffuser: Tempered, omits light-shield.

Add suffix -OPL.

Frosted glass diffuser: Tempered. Add suffix -FG. Dimming: Universal voltage, 0-10V driver.

Add suffix -DIM.

LED colors:

4000°K: (1410 lm). Add suffix -4K.

Blue: Add suffix -BLU.

Amber:

Amber. Add suffix -AMB; Amber 590nm (FWC compliant). Add suffix -AMB/590.

How to Specify

- 1. Select catalog number with desired features.
- 2. Add suffixes for options required to meet job conditions.



C.W. Cole & Company, Inc. 2560 Rosemead Boulevard South El Monte, CA 91733-1593

Tel. (626) 443-2473 Fax (626) 443-9253 info@colelighting.com www.colelighting.com