G

Series 150

LED

E26/med.

Available

on L150H

based lamp Surface Dimming Exterior Interior

Feed-Thru

Not

available

on L150H

Other Options

Faceplate colors Tamperproof screws Diffuser colors

Steplites

150 SERIES

Description

The 150 Series of Steplites is a variety of models suitable for various interior uses where the level of light output is not a significant requirement. The fixtures utilize low wattage, long-life LEDs and integral drivers

Features

The formed steel construction allows for finish options. Some fixtures feature integral feed-thru capability. The L150G models are available with a selection of diffuser colors.

Applications

The L150H and L150E models are most suitable as nitelites and aisle lights where low-glare/ low-light level is desired. Applications include auditoriums, lecture halls and theater aisles. The 150G models may be used as indicator or warning lights for laboratories, X-ray rooms, recording studios, etc. The 150G/PA-BLU models meet the requirements of Pennsylvania for indicator lights at fire extinguisher locations.

Custom

If your project demands a special fixture we would be pleased to discuss the production of modified standard fixtures or custom fixtures to suit your specific conditions. For more information on our custom capabilities, please contact your local Cole representative.



The L150H provides subtle illumination for nitelite use.



The L150E is an unobtrusive aisle light.



The 150G/PA can be used as an indicator or warning light.



The 150G/PA-BLU models meet Pennsylvania code for fire extinguisher indicator lights.

High performance

LEDs are standard

with this fixture

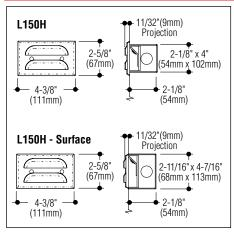


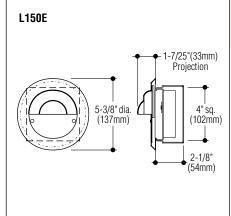
L150H - Interior

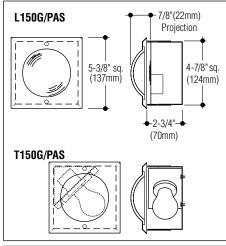
C.W. Cole & Company, Inc. 2560 Rosemead Boulevard South El Monte, CA 91733-1593

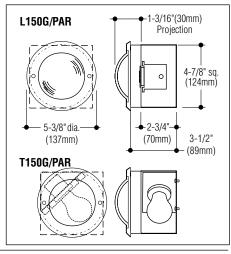
Tel. (626) 443-2473 (626) 443-9253 info@colelighting.com www.colelighting.com

C 0 E П G Н П G









SL150H-H0**

L150G/PAS-(diffuser)

L150G/PAR-(diffuser)

T150G/PAS-(diffuser)

T150G/PAR-(diffuser)

L150E

Catalog Numbers

Faceplate Lamp LED .75W, (63 lm @ 3000°K) Rectangular with louver, clear/frosted diffuser LED .75W, (63 Im @ 3000°K) Rectangular with louver, clear/frosted diffuser \$L150H** LED 3.15W, (450 lm @ 3000°K) Rectangular with louver, clear/frosted diffuser L150H-H0 LED 3.15W, (450 lm @ 3000°K) Rectangular with louver, clear/frosted diffuser LED 3.15W, (450 lm @ 3000°K) Round with "eyelid", clear/frosted diffuser LED 3.15W, (450 lm @ 3000°K) Square with round (choice of color) diffuser Round (choice of color) diffuser LED 3.15W, (450 lm @ 3000°K) Square with round (choice of color) diffuser One E26/medium base lamp One E26/medium base lamp Round (choice of color) diffuser

> Photometric data available for steplites can be downloaded at: https://www.colelighting.com/photometrics

Options

** Surface fixture

LED colors:

4000°K (470 lm), 150H (.66 lm). Add suffix -4K. Amber. Add suffix -AMB*,

Blue. Add suffix -BLU.

Lumens shown are source.

Remote driver: Remote driver(s) and enclosures.

Dimming:

Intergral 120V only; uses 3.15W LED

Add suffix -DIM/ELV*

Add suffix -REM*.

Remote 0-10V; requires (-REM) remote driver

Add suffix -DIM/0-10V*

Tamperproof screws: Socket head faceplate

screws. Add suffix -TP

Flasher: Add suffix -FL.

Voltage: 277V driver, universal voltage.

Add suffix -277*

Stainless steel faceplate: (except L150E)

Add suffix -N.

Alternate faceplate color: Black, White or metallic aluminum. Add suffix -BLK, -WHT or -ALU. Antimicrobial white paint: Resist microbial

growth. Add suffix -AM

Diffuser color: White, red, blue, and green (150G only). Add suffix -WHT, -RED, -BLU or -GRN.

* Not availble on any E26 med. base fixtures

Steplites

150 SERIES

SPECIFICATIONS

Construction

- Faceplate is die-formed 20 gauge steel with white polyester coating, retained by stainless steel pan-head screws . L150H and L150E utilize standard electrical junction boxes as housings • 150G and 150G/PA have 18 gauge electro-galvanized steel housing with white polyester coating . SL150H has 18 gauge electrogalvanized steel housing with black polyester coating • Faceplate is gasketed for light leak • L150E and L150H diffuser is clear/frosted
- acrylic Reflector is constructed of white dieformed aluminum . cETLus listed, suitable for installation in any wall construction fixture
- · Suitable for damp locations.

Flectrical

- · Fixture is wired for either LED modules or one E26/medium base socket for 150G/PA models . Integral universal voltage driver is standard; 0-10V remote dimming driver optional
- Fixtures featuring thru-wire capability: 2 wires in, 2 wires out. Housing provided with 1/2" conduit on each side • 150G/PA models with blue diffuser meet Pennsylvania fire extinguisher code 50.71

Mounting

Housing has holes for mounting.

How to Specify

- 1. Select catalog number with desired features. 2. Add suffixes for options required to meet
- job conditions.



C.W. Cole & Company, Inc. 2560 Rosemead Boulevard South El Monte, CA 91733-1593

(626) 443-2473 Tel. (626) 443-9253 info@coleliahtina.com www.colelighting.com